,	

PL07 LED PANEL PATH LIGHT SPEC SHEET

PL07LEDP

PROJECT: TYPE: DATE:

CATALOG NUMBER:













CATALOG ORDER LOGIC

EXAMPLE: PL07LEDP

FIXTURE

PL Area Light

TYPE

07

12 VOLT LED	WATT	SOCKET	KELVIN	LUMEN	
LEDP	4w	Square	3000K	480lm	
LEDP52	4w	Square	5200K	480lm	

120 VOLT LED

☐ 120V

120V includes internal LED driver. Must be installed in a sealed FA26 mounting post or approved weatherproof jbox.

OPTIONS

☐ NS No Stake

25 Foot Fixture Lead Wire (12V only)

CUSTOM BODY LENGTH

31" vStandard Body Length

Custom Length ____(S)

(State Number of Inches On the Line Above)

FINISH (STANDARD FINISHES LISTED)

☐ BLT (Aluminum - Black Texture Powder Coat)
☐ BRT (Aluminum - Bronze Texture Powder Coat)

☐ BRS (Unfinished- Brass)
☐ COP (Unfinished- Copper)

Premium and Acid Finishes (See page 3 for more color options)

Pantone & RAL Colors (Enter RAL or Pantone number at end of part number)

SHIP WEIGHT / CARTON DIMENSIONS

Aluminum 6061 (3.0lbs) 4" x 4" x 32"

Brass C27200 (4.0lbs) 4" x 4" x 32"

Copper (4.0lbs) 4" x 4" x 32"

Black ABS (3.0lbs) 4" x 4" x 32"

ADDITIONAL INFORMATION

Plug-N-Play LED options available. See AL07 spec sheet.



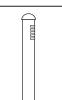






FOCUS INDUSTRIES INC.
25301 COMMERCENTRE DRIVE
LAKE FOREST, CA. 92630
949.830.1350 | TOLL FREE: 888.882.1350
WWW.FOCUSINDUSTRIES.COM





PL07 LED PANEL PATH LIGHT SPEC SHEET

PL07LEDP

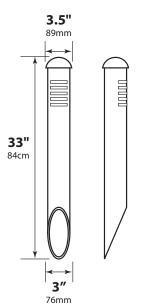
PROJECT: TYPE: DATE:

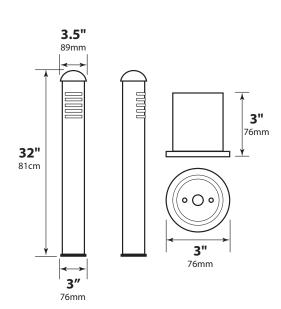
CATALOG NUMBER:

DIMENSIONS

Dimensions Show

PL01LEDP





SPECIFICATIONS			
INTERNALS	VOLTAGE	12V (Power with magnetic transformer) 120V (Power with line voltage)	
	WIRING	12V Standard 18/2; 2.5ft that comes out of the bottom of fixture 120V Standard 18g, black, white, green (ground)	
	DRIVER	12V HW12535012LED: 4.9w 12V internal electronic LED driver, 350mA, 12V AC/DC in 120V HW126350120LED internal driver.	
EXTERNALS	CAP	Black ABS / Aluminum-Cast Aluminum BRS / Copper-Brass Cap	
	LENS	White acrylic lens .062TH	
Click Icon to Download	HUB	Extrusion, aluminum 6061, round sch 40 pipe, .840" OD \times .622" ID \times 9.00" L \times .109" W Extrusion, brass, C27200, round sch 40 pipe, .840" OD, .622" ID \times 9.00" L \times .109" W	
	BODY	Alum; 3" OD, 31" tall; actual body diameter is 2.570" OD; 2.425" ID ABS; 3"OD, 31" tall; actual body diameter is 2.875" OD, 2.465" ID Copper; 3"OD, 31" tall; actual body diameter is 2.625" OD, 2.50" ID	
	FINISH	Aluminum: Black or Bronze texture (Standard) See page 3 for more powder coat options. Brass: Unfinished (Standard) See page 3 for more powder coat and acid treatment options. Copper: Unfinished (Standard) See page 3 for more options. ABS: Blacked or rubberd verde	
	LISTINGS	ETL. IP65. CE IES files available for download.	



FOCUS INDUSTRIES INC.
25301 COMMERCENTRE DRIVE
LAKE FOREST, CA. 92630
949.830.1350 | TOLL FREE: 888.882.1350
WWW.FOCUSINDUSTRIES.COM





PL07 LED PANEL PATH LIGHT SPEC SHEET

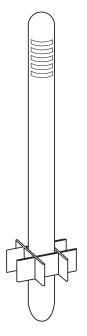
PL07LEDP

PROJECT: TYPE: DATE:

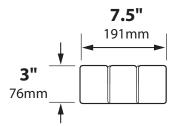
CATALOG NUMBER:

ACCESSORIES

(Configure and order accessories separately) If ordering alternative mounting accessory, check (NS) No Stake box on page 1, to avoid double mounting accessories.



FA-42-FIN Installed on PL-07



FA-42-FIN Side View

FINISHES

STANDARD FINISHES



Black Texture (-BLT)



(-BRT)

CUSTOM FINISHES Supply RAL or Pantone here

Need help finding a RAL color? https://www.ralcolor.com/

PANTONE #:

Need help finding a Pantone color? https://www.pantone.com/color-finder

PREMIUM FINISHES



(-DBZ)

Chrome Powder

(-CPR)

Rubbed Verde

(-RBV)



Hunter Texture

(-HTX)



Weathered Iron (-WIR)



White Gloss

(-WHT)

Mineral Bronze (-BRZ)



White Texture

(-WTX)



Luna (-LUN)

Stucco

(-STU)

ACID FINISHES Brass and Copper fixtures only



Acid Rust Copper (-CAR) Brass (-BAR)



Treatment (-BAT)



Acid Verde Copper (-CAV) Brass (-BAV)



FOCUS INDUSTRIES INC. 25301 COMMERCENTRE DRIVE LAKE FOREST, CA. 92630 949.830.1350 | TOLL FREE: 888.882.1350 WWW.FOCUSINDUSTRIES.COM

