

SL-60 SERIES STEP LIGHT



LED STEP LIGHTS SL-60 SERIES

12V / 120V

SPECIFICATIONS

CONSTRUCTION: Die Cast Aluminum, Brass or Stainless Steel step light **LIGHT SOURCE**: Integrated 12v 3w LED or 120v 4w LED with Driver On Board

(No need for separate LED driver); 200 Lumens, warm white 3000K

LIFETIME RATING: 50,000 hours

SOCKET: None

GASKET: Black neosponge closed cell; .190" thickness

WIRING 12V: 6" black 18 gauge zip cord.

WIRING 120V: Standard Black (line), White (neutral), Green (ground)

SINGLE GANG BOX: Focus FA-SG-BOX fiberglass box included.

Fixture insert only without Back Box is available (SL60NB) if back box is supplied by

others or is already installed;

NOTE: If box is supplied by others it must have miniumum inside dimensions of $3"(I) \times 2"(w) \times 2.5"(d)$ and plate mounting holes 3.22" to 3.30" apart on center.

MOUNTING: Stainless Steel bracket and hardware for mounting in single gang junction box; Face plate attaches to bracket with two provided screws

FINISH: Aluminum - Black texture polyester powder coat; optional finishes available

Brass - Unfinished; optional finishes available

Stainless Steel-Brushed

SL60NB-LED120-SS

FASG-BOX

ORDERING INFORMATION CATALOG NO. DESCRIPTION LIGHT SOURCE WEIGHT SL60-LED12V-BLT 12v Aluminum LED Step Light 3w LED Module 2.0 lbs. SL60-LED12V-BRS 12v Brass LED Step Light 3w LED Module 3.0 lbs. SL60-LED12V-SS 3w LED Module 2.0 lbs. 12v Stainless LED Step Light 4w LED Module SL60-LED120-BLT 120v Aluminum LED Step Light 2.0 lbs. 4w LED Module SL60-LED120-BRS 120v Brass LED Step Light 3.0 lbs. SL60-LED120-SS 120v Stainless LED Step Light 4w LED Module 2.0 lbs. **NO BACK BOX MODELS:** SL60NB-LED12V-BLT 12v Aluminum LED Step Light Insert 3w LFD Module 2.0 lbs. **SL60NB-LED12V-BRS** 12v Brass LED Step Light Insert 3w LED Module 3.0 lbs. SL60NB-LED12V-SS 12v Stainless LED Step Light Insert 3w LED Module 2.0 lbs 4w LED Module SL60NB-LED120-BLT 120v Aluminum LED Step Light Insert 2.0 lbs. SL60NB-LED120-BRS 120v Brass LED Step Light Insert 4w LED Module 3.0 lbs.

120v Stainless LED Step Light Insert

Plastic Single Gang Box only





4w LED Module

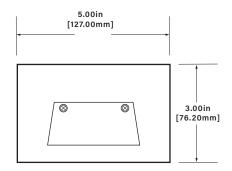
2.0 lbs.

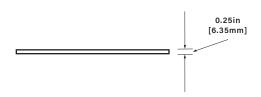
1.0 lbs.

FA-SG-BOX Single Gang Box



SL60LED12VBRS SL60LED120VBRS











FOCUS INDUSTRIES INC.
25301 COMMERCENTRE DRIVE
FOCUS INDUSTRIES INC. 25301 COMMERCENTRE DRIVE LAKE FOREST, CA 92630

JOB INFORMATION

Job Name:
Cat. No.:
Lamp(s):
Specifier:
Contractor:
Notes:

www.focusindustries.com
sales@focusindustries.com
(949) 830-1350 • FAX (949) 830-3390

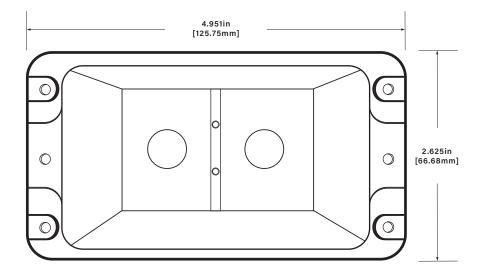
Black Texture (Standard)	Antique Verde	Bronze Texture	Camel	White Texture	Hunter Texture	Rust	Weathered Iron	Weathered Brown	Stucco	Rubbed Verde	Chrome Powder	Acid Rust	Acid Verde	Black Acid Treatment
-BLT	-ATV	-BRT	-CAM	-WTX	-HTX	-RST	-WIR	-WBR	-STU	-RBV	-CPR	-BAR/CAR	-BAV/CAV	-BAT
SL-60 Cut Sheet	i	082621									'	BRAS	S & COPPER ONI	Υ

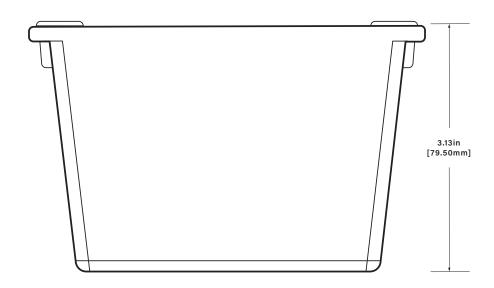
FA-SG-BOX Single Gang Box







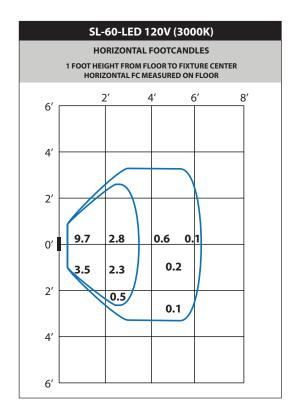


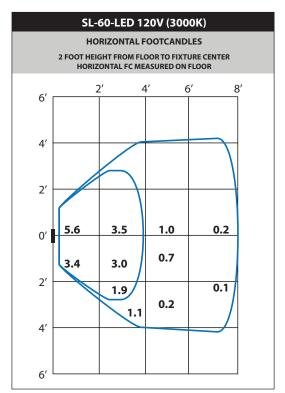


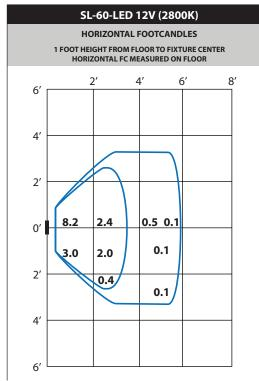
Black Texture (Standard)	Antique Verde	Bronze Texture	Camel	White Texture	Hunter Texture	Rust	Weathered Iron	Weathered Brown	Stucco	Rubbed Verde	Chrome Powder	Acid Rust	Acid Verde	Black Acid Treatment
-BLT	-ATV	-BRT	-CAM	-WTX	-HTX	-RST	-WIR	-WBR	-STU	-RBV	-CPR	-BAR/CAR	-BAV/CAV	-BAT
SL-60 Cut Shee	t	082621					•					BRAS	S & COPPER ONI	Υ

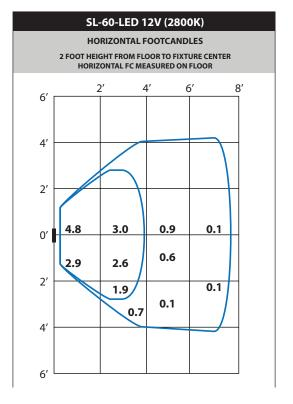
LED STEP LIGHTS SL-60 SERIES

LIGHT DISTRIBUTIONS AND PHOTOMETRICS









Black Texture (Standard)	Antique Verde	Bronze Texture	Camel	White Texture	Hunter Texture	Rust	Weathered Iron	Weathered Brown	Stucco	Rubbed Verde	Chrome Powder	Acid Rust	Acid Verde	Black Acid Treatment
-BLT	-ATV	-BRT	-CAM	-WTX	-HTX	-RST	-WIR	-WBR	-STU	-RBV	-CPR	-BAR/CAR	-BAV/CAV	-BAT
SI-60 Cut Sheet	t	082621					•					RRAS	S & COPPER ON	IY

SL-60 Cut Sheet