





 $land scape \bullet architectural \bullet hospitality \bullet entertainment \bullet \textit{illumination}$ 

# INTRODUCING

# **SL15 S2 LED STARLIGHT FIXTURES**

HANGING & PENDANTS W/ FROSTED ACRYLIC ACCENTS



**FOUR INCH** HANGING & PENDENT FIXTURES



SL15PS2L12COP



SL15S2L12BRS

# **TEN INCH HANGING & PENDENT FIXTURES**



SL1510PS2L24BRS




SL1510S2L24COP

# **NEW 4 INCH COPPER**

# SL15 STARLIGHT

PENDENT & HANGING FIXTURE WITH ACRYLIC ACCENT



Model Shown **SL15S2L12CAV** 

# SL15PS2L12COP | SL15S2L12COP

## 4 INCH

#### **SPECIFICATIONS**

**CONSTRUCTION:** 2.5" Dia. X 4" Cylinder "Starlight" tube made of Copper, with matching Copper cap

**LENS:** Frosted / High impact acrylic Snoot

LAMP SUPPLIED: 3W Omni SC (L12), 3000K, 50,000 hrs

**LAMP OPTIONS:** 3W MR16 Super Saver 36° (L24), 3000K, 40,000 hrs

**SOCKET:** Single contact bayonet, brass nickel plated lamp socket screw shell (Ba15s)

**WIRING:** Black 3 foot 18/2 zip cord from base of fixture For 25 foot 16/2 fixture lead wire add -25F to catalog number.

MOUNTING: 2.65" Dia. Copper Canopy

**MOUNTING OPTIONS:** 4.5" Copper Flat Plate, or 4.5" Dia. Copper Canopy (Pendent Only)

FINISH: Unfinished Copper

POWDER COAT OPTIONS AVAILABLE

\*Powder coat finishes over Copper are custom and Non-Returnable



#### **ORDERING INFORMATION**

## LAMP SHIP WEIGHT

2.5" Dia. 4" Copper Starlight Pendent w/ Acrylic Accent, 2.65" Copper Canopy	3w LED	2.0 lb
2.5" Dia. 4" Copper Starlight Pendent w/ Acrylic Accent, 4.5" Copper Canopy	3w LED	2.0 lb
2.5" Dia. 4" Copper Starlight Pendent w/ Acrylic Accent, 4.5" Copper Flat Plate	3w LED	2.0 lb
2.5" Dia. X 4" Copper Starlight Hanging Fixture w/ Acrylic Accent, 2.65" Copper Canopy	3w LED	2.0 lb
	2.5" Dia. 4" Copper Starlight Pendent w/ Acrylic Accent, 4.5" Copper Canopy 2.5" Dia. 4" Copper Starlight Pendent w/ Acrylic Accent, 4.5" Copper Flat Plate	2.5" Dia. 4" Copper Starlight Pendent w/ Acrylic Accent, 4.5" Copper Canopy 3w LED 2.5" Dia. 4" Copper Starlight Pendent w/ Acrylic Accent, 4.5" Copper Flat Plate 3w LED

#### **ACCESSORIES**

FA1133RED2" OD Red Tempered Glass LensFA1133AMBER2" OD Amber Tempered Glass LensFA1133GREEN2" OD Dark Green Tempered Glass LensFA1133BLUE2" OD Dark Blue Tempered Glass Lens

## **GLASS COLOR LENS OPTIONS:**




**-RED** (FA1133RED)



-AMBER (FA1133AMBER)

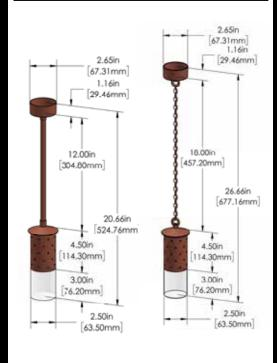


-GREEN (FA1133GREEN)



-BLUE (FA1133BLUE)

## DIMENSIONAL DRAWINGS



SL15PS2L12COP | SL15S2L12COP (SHOWN WITH 3" CANOPY)

# **NEW 4 INCH BRASS**

# SL15 STARLIGHT

PENDENT & HANGING FIXTURE WITH ACRYLIC ACCENT



Model Shown **SL15P24S2L12BRS** 

# SL15PS2L12BRS | SL15S2L12BRS

## 4 INCH

#### **SPECIFICATIONS**

CONSTRUCTION: 2.5" Dia. X 4" Cylinder "Starlight" tube made of Brass, with matching Brass cap

**LENS:** Frosted / High impact acrylic Snoot

**LAMP SUPPLIED:** 3W Omni SC (L12), 3000K, 50,000 hrs

**LAMP OPTIONS:** 3W MR16 Super Saver 36° (L24), 3000K, 40,000 hrs

**SOCKET:** Single contact bayonet, brass nickel plated lamp socket screw shell (Ba15s)

**WIRING:** Black 3 foot 18/2 zip cord from base of fixture For 25 foot 16/2 fixture lead wire add -25F to catalog number.

MOUNTING: 3" Dia. Brass Canopy

MOUNTING OPTIONS: 4.5" Brass Flat Plate, or 4.75" Dia. Brass Canopy (Pendent Only)

FINISH: Unfinished Brass

POWDER COAT OPTIONS AVAILABLE

\*Powder coat finishes over Brass are custom and Non-Returnable



# ORDERING INFORMATION

s s	<ol> <li>2.5" Dia. 4" Brass Starlight Pendent w/ Acrylic Accent, 3" Brass Canopy</li> <li>2.5" Dia. 4" Brass Starlight Pendent w/ Acrylic Accent, 4.5" Brass Canopy</li> <li>2.5" Dia. 4" Brass Starlight Pendent w/ Acrylic Accent, 4.5" Brass Flat Plate</li> </ol>	3w LED 3w LED 3w LED	2.0 lbs. 2.0 lbs. 2.0 lbs.	
	2.5" Dia Y.4" Rrass Starlight Hanging Fivture w/ Acrylic Accept 3" Rrass Canony	3w LED	2 0 lbs	

#### **ACCESSORIES**

SL15PS2L12BRS SL15P24S2L12BRS

SL15PFPS2L12BRS

SL15S2L12BRS

FA1133RED 2" OD Red Tempered Glass Lens
FA1133AMBER 2" OD Amber Tempered Glass Lens
FA1133GREEN 2" OD Dark Green Tempered Glass Lens
FA1133BLUE 2" OD Dark Blue Tempered Glass Lens

### **GLASS COLOR LENS OPTIONS:**



**-RED** (FA1133RED)



-AMBER (FA1133AMBER)




-GREEN (FA1133GREEN)



LAMP SHIP WEIGHT

-BLUE (FA1133BLUE)

## DIMENSIONAL DRAWINGS



# **NEW** 10 INCH COPPER

# SL15 STARLIGHT

PENDENT & HANGING FIXTURE WITH ACRYLIC ACCENT



Model Shown **SL1510PS2L24COP** 

# SL1510PS2L24COP | SL1510S2L24COP

### 10 INCH

#### **SPECIFICATIONS**

**CONSTRUCTION:** 2.5" Dia. X 10" Cylinder "Starlight" tube made of Copper, with matching Copper cap

**LENS:** Frosted / High impact acrylic Snoot

LAMP SUPPLIED: 3W MR16 Super Saver 36° (L24), 3000K, 50,000 hrs **LAMP OPTIONS:** 5W MR16 Super Saver 36° (L36), 3000K, 40,000 hrs

7W MR16 Super Saver 36° (L48), 3000K, 40,000 hrs

**SOCKET:** High temperature ceramic GU5.3 Bi-Pin with 250° Silicone lead wires

WIRING: Black 3 foot 18/2 zip cord from base of fixture For 25 foot 16/2 fixture lead wire add -25F to catalog number.

MOUNTING: 3" Dia. Copper Canopy

MOUNTING OPTIONS: 4.5" Copper Flat Plate, or 4.75" Dia. Copper Canopy (Pendent Only)

FINISH: Unfinished Copper POWDER COAT OPTIONS AVAILABLE


\*Powder coat finishes over Copper are custom and Non-Returnable

#### 120V GU10 OPTION: PENDENTS ONLY

3W GU10 MR16 Super Saver LED 36° (L108), 3000K, 40,000 hrs 5w GU10 MR16 Super Saver 36° (L116) 3000K, 40,000 hrs 7W GU10 MR16 Super Saver 36° (L126), 3000K, 40,000 hrs

**SOCKET:** High temperature ceramic GU10 twist-and-lock base with 250° Silicone lead wires

MOUNTING: 4.5" Dia. Copper Flat Plate or 4.75" Dia. Copper Canopy Mount



#### ORDERING INFORMATION

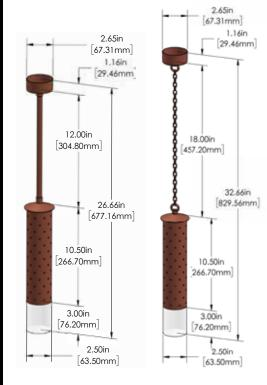
#### LAMP **SHIP WEIGHT**

3w LED 2.0 lbs. 3w LED 2.0 lbs. SL1510PS2L24COP 2.5" Dia. 10" Copper Starlight Pendent w/ Acrylic Accent, 2.65" Copper Canopy SL1510P24S2L12COP 2.5" Dia. 10" Copper Starlight Pendent w/ Acrylic Accent, 4.5" Copper Canopy SL1510PFPS2L12COP 2.5" Dia. 10" Copper Starlight Pendent w/ Acrylic Accent, 4.5" Copper Flat Plate 3w LED 2.0 lbs. SL1510S2L24COP 2.5" Dia. 10" Copper Starlight Hanging Fixture w/ Acrylic Accent, 2.65" Copper Canopy 3w LED 2.0 lbs.

#### **ACCESSORIES**

FA1133RED 2" OD Red Tempered Glass Lens FA1133AMBER 2" OD Amber Tempered Glass Lens 2" OD Dark Green Tempered Glass Lens FA1133GREEN FA1133BLUE 2" OD Dark Blue Tempered Glass Lens

## DIMENSIONAL DRAWINGS



SL1510PS2L24COP | SL1510S2L24COP (SHOWN WITH 3" CANOPY)

#### **GLASS COLOR LENS OPTIONS:**



-RED (FA1133RED)



-AMBER (FA1133AMBER)



-GREEN (FA1133GREEN)



-BLUE (FA1133BLUE)

# **NEW 10 INCH BRASS**

# SL15 STARLIGHT

PENDENT & HANGING FIXTURE WITH ACRYLIC ACCENT



Model Shown **SL1510P24S2RL24BRS**Shown with Red Accent

# SL15PS2L12BRS | SL15S2L12BRS

## 10 INCH

#### **SPECIFICATIONS**

CONSTRUCTION: 2.5" Dia. X 10" Cylinder "Starlight" tube made of Brass, with matching Brass cap

**LENS:** Frosted / High impact acrylic Snoot

LAMP SUPPLIED: 3W MR16 Super Saver 36° (L24), 3000K, 50,000 hrs **LAMP OPTIONS:** 5W MR16 Super Saver 36° (L36), 3000K, 40,000 hrs

7W MR16 Super Saver 36° (L48), 3000K, 40,000 hrs

**SOCKET: SOCKET:** High temperature ceramic GU5.3 Bi-Pin with 250° Silicone lead wires

WIRING: Black 3 foot 18/2 zip cord from base of fixture For 25 foot 16/2 fixture lead wire add -25F to catalog number.

MOUNTING: 3" Dia. Brass Canopy

**MOUNTING OPTIONS:** 4.5" Brass Flat Plate, or 4.75" Dia. Brass Canopy (Pendent Only)

**FINISH:** Unfinished Brass

POWDER COAT OPTIONS AVAILABLE

\*Powder coat finishes over Brass are custom and Non-Returnable

#### 120V GU10 OPTION: PENDENTS ONLY

3W GU10 MR16 Super Saver LED 36° (L108), 3000K, 40,000 hrs 5w GU10 MR16 Super Saver 36° (L116) 3000K, 40,000 hrs 7W GU10 MR16 Super Saver 36° (L126), 3000K, 40,000 hrs

**SOCKET:** High temperature ceramic GU10 twist-and-lock base with 250° Silicone lead wires

MOUNTING: 4.5" Dia. Brass Flat Plate or 4.75" Dia. Brass Canopy Mount



#### ORDERING INFORMATION

#### LAMP **SHIP WEIGHT**

SL1510PS2L24BRS	2.5" Dia. 10" Brass Starlight Pendent w/ Acrylic Accent, 3" Brass Canopy 2.5" Dia. 10" Brass Starlight Pendent w/ Acrylic Accent, 4.5" Brass Canopy 2.5" Dia. 10" Brass Starlight Pendent w/ Acrylic Accent, 4.5" Brass Flat Plate	3w LED	2.0 lbs.
SL1510P24S2L12BRS		3w LED	2.0 lbs.
SL1510PFPS2L12BRS		3w LED	2.0 lbs.
SL1510S2L24BRS	2.5" Dia. 10" Brass Starlight Hanging Fixture w/ Acrylic Accent,3" Brass Canopy	3w LED	2.0 lbs.

#### **ACCESSORIES**

FA1133RED 2" OD Red Tempered Glass Lens FA1133AMBER 2" OD Amber Tempered Glass Lens 2" OD Dark Green Tempered Glass Lens FA1133GREEN FA1133BLUE 2" OD Dark Blue Tempered Glass Lens

## **GLASS COLOR LENS OPTIONS:**



-RED (FA1133RED)



-AMBER (FA1133AMBER)

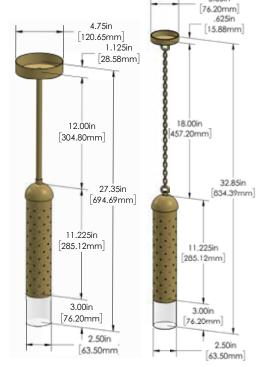


-GREEN (FA1133GREEN)



-BLUE (FA1133BLUE)

# **DIMENSIONAL DRAWINGS** 3.00in 4 75in



SL1510P24S2L24BRS | SL1510S2L24BRS (SHOWN WITH 4.75" Canopy & 3" Canopy)

# MOUNTING AND ACCESSORIES

#### **MOUNTING OPTIONS:**

#### **PENDENTS**



(FA24MDSPUNCOP) 2.65 BRASS CANOPY MOUNT 12V or 120V



(FA24LP3BRS) **BRASS CANOPY MOUNT** 12V or 120V



(FA24LGCOP) **BRASS CANOPY MOUNT** 12V or 120V



(FA24LGBRS) BRASS CANOPY MOUNT 12V or 120V



COPPER FLAT PLATE **MOUNT** 12V or 120V



(FP) BRASS FLAT PLATE **MOUNT** 12V or 120V

#### HANGING FIXTURES



(RPSL06LOOP) FOR BRASS LOOP 12V



(RPSL06LOOP) FOR BRASS LOOP 12V



(FA24MDSPUNCOP) 2.65 BRASS CANOPY MOUNT 12V



(FA24LP3BRS) **BRASS CANOPY MOUNT** 12V



(RP112) 12" BRASS OR COPPER HANGING CHAIN 12V

## **GLASS COLOR LENS OPTIONS:**



#### FROSTED ACRYLIC ACCENT SNOOTS:










3" Acrylic Snoot

6" Acrylic Snoot

12" Acrylic Snoot

#### **FINISH OPTIONS**









25301 Commercentre Drive, Lake Forest, CA. 92630 (949) 830-1350 | (888) 882-1350 | www.focusindustries.com

TO PLACE ORDERS - TOLL FREE (888)882.1350 ORDERS@FOCUSINDUSTRIES.COM